

HYUNDAI SKID STEER LOADER Equipped with Tier 3 Engine

HSL650-7A HSL850-7A





Comfort & Safety

ROPS- / FOPS-certified operators space designed for maximum comfort, improved safety and excellent visibility. It is a pleasure to operate this machine with its low noise level and limited vibrations.



Master on your jobsite!

Our 7A skid steer loaders are designed with plenty of power for maximum productivity, combined with excellent fuel efficiency. Hyundai skid steer loaders do more for less.



HSL 650-7A Engine

The high quality Kubota V2403 engine is designed for a perfect balance between performance, durability and efficiency. The V2403 provides enough power for jobs of all types with either a bucket or special attachments. (EPA tier 3 & EU Stage IIIa certified)

48.3 HP/2,500 rpm 16.2 kgf.m/1,600 rpm



The high quality Kubota V3307-T engine is designed for a perfect balance between performance, durability and efficiency. The V3307-T provides enough power for jobs of all types with either a bucket or special attachments. (EPA tier 3 & EU Stage IIIa certified)

75.3 HP/2,400 rpm 27 kgf.m/1,500 rpm





Safe boom lock

A mechanical boom lock is installed for maximum safety during maintenance.



Excellent Visibility




SL 850-7

Quick coupler for attachments

A mechanical quick coupler is installed to reduce cycle times and to ease the work of the operator. Complies with ISO24410.



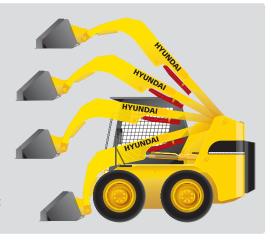


Dual safety lock of cabin/canopy

Dual locking system for cabin/canopy when in raised position insures operator safety when performing service and maintenance.

Parallel bucket lift

The parallel bucket lift is an optional feature perfect for lifting applications. When raising the boom, the bucket positioning valve directs oil from the boom cylinder to the bucket cylinder to keep the bucket in a level position automatically. This improves loading efficiency and allows the operator to focus more on machine positioning and job details which improves overall productivity. Operator can concentrate on manoeuvring and lifting tasks for fast cycle times.



Centralized design for easy maintenance!

Smart location and open access of main components to reduce machine downtime during service and maintenance.







Hydraulic Oil Filter Clogging Indicator

When hydraulic oil filter reaches full capacity, indicator light will alert the operator.



Wide Open Engine Access

Cabin/canopy with seat can be tilted to provide easy access to the engine compartment.



Remote Located Engine Oil Filter (only for HSL850-7A)

The engine oil filter is remotely located for convenient access during service and maintenance.





Fuse Box

A centralized fuse box provides additional protection and durability to the onboard electrical system.



Frame Mounted Muffler (only for HSL850-7A)

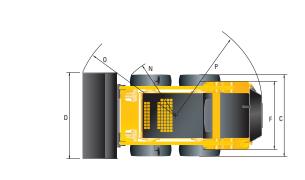
The muffler is mounted on the machine frame to reduce vibration and noise and to improve durability.

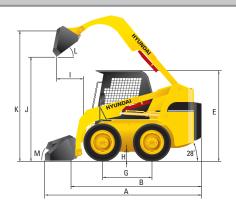


Hydraulic Oil Gauge

Hydraulic oil site gauge makes checking oil level easy and fast.

Dimensions





Specifications

DESCRIPTION		UNIT	HSL650-7A	HSL850-7A	
Nominal capacity		kg (lb)	650 (1,433)	860 (1,892)	
Tipping load		kg (lb)	1,310 (2,888)	1,718 (3,780)	
Operating weight		kg (lb)	2,690 (5,787)	3,355 (7,381)	
ENGINE	Model		-	Kubota V2403	Kubota V3307-T
	Gross output		kW (HP)	35.5 (48.3)	55.4 (75.3)
	Net output		kW (HP)	34.3 (46.6)	53.5 (72.7)
	Rated engine speed		rpm	2,500	2,400
GENERAL	Travel controls		-	Pilot operated joystick	Pilot operated joystick
	Attachment controls		-	Pilot operated joystick	Pilot operated joystick
	Tires		-	10-16.5,6PR	12-16.5,12PR
	Max. travel speed		km/h (mph)	11.5 (7.1)	11.4 (7.1)
HYDRAULICS	Hydraulic pump flow		ℓ/min (gpm)	66.3 (17.5)	63.9 (16.9)
	Max. hydraulic pressure		kg/cm² (psi)	175 (2,489)	175 (2,489)
DIMENSIONS	Overall length (with bucket)	Α	mm (in)	3,270 (128.7)	3,470 (136.6)
	Overall width (without bucket)	С	mm (in)	1,515 (59.6)	1,830 (72.0)
	Overall height (attachment lowered)	Е	mm (in)	1,965 (77.4)	2,000 (78.7)
	Tread	F	mm (in)	1,255 (49.4)	1,500 (59.1)
	Wheelbase	G	mm (in)	990 (39.0)	1,100 (43.3)
	Overall length (without bucket)	В	mm (in)	2,625 (103.3)	2,840 (111.8)
	Ground clearance	Н	mm (in)	183 (7.2)	205 (8.1)
	Turn radius, bucket	0	mm (in)	1,935 (76.2)	2,080 (81.9)
	Turn radius, front tire	N	mm (in)	1,260 (49.6)	1,300 (51.2)
	Turn radius, rear end	Р	mm (in)	1,560 (61.4)	1,660 (65.4)
	Rear departure angle		-	28°	28°
	Height to bucket pin	K	mm (in)	2,915 (114.8)	3,080 (121.3)
	Max. dump height	J	mm (in)	2,240 (88.2)	2,410 (94.9)
	Max. bucket dump angle	L	-	45°	45°
	Reach at max. dump	- 1	mm (in)	550 (21.7)	510 (20.1)
	Max. bucket rollback angle	М	-	27°	27°
	Bucket width	D	mm (in)	1,625 (64.0)	1,894 (74.6)
	Bucket capacity (heaped)		m³ (ft³)	0.31 (10.9)	0.37 (13.1)
	Fuel tank capacity		ℓ (gal)	60 (16)	83 (22)
	Hydraulic tank capacity		ℓ (gal)	38 (10)	57 (15)

Standard Equipment

Hand throttle lever
Direct cooling system
Dual airfilter
Aux. piping (3-spool)
Pilot operated joysticks (travel + attachment)
Bow tie drive chain
Dashboard integrated in roof
ROPS / FOPS certified canopy
Inside rearview mirror
Vandalism protection
Spark arresting muffler (only for HSL850-7A)
Seat bar

Optional Equipment

Cyclone type air prefilter
Parallel bucket lift
Master switch
Backup alarm
ROPS / FOPS certified cabin
Heater
Air-con & heater
Defroster
Fenders
Side mirrors
Directional indicators
Beacon
Rear working light
High flow attachment control

- * Standard and optional equipment may vary.

 Contact your Hyundai dealer for more information.

 The machine may vary according to International standards.
- * The photos may include attachments and optional equipment that are not available in your area.
- * Materials and specifications are subject to change without advance notice.
- * All imperial measurements rounded off to the nearest pound or inch.



CONSTRUCTION EQUIPMENT

Hyundai Heavy Industries Europe N.V.

VOSSENDAAL 11, 2440 GEEL, BELGIUM TEL: (32) 14-56-2200 FAX: (32) 14-59-3405

PLEASE CONTACT